Uno circles, direct

direct circular LED pendant with frosted acrylic diffuser



CONSTRUCTION

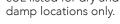
- Extruded aluminum outer housing
- Direct frosted acrylic lens.
- Suspended with field-

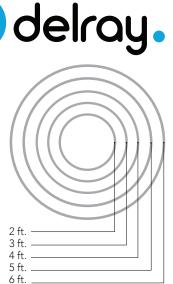
adjustable aircraft cable, with push-button glider. 8 ft. 18 AWG power cord. Push button grippers supplied, standard. Specify **XP** for additional length. (25 ft. maximum.)

- Default finish/power cord pairings are silver/gray, white/white, black/black.
- For RAL colors, power cord color must be specified.
- For differing fixture/ canopy colors, please consult factory.
- Drivers and DMX module

remotely installed in surface mount canopy. For remote driver installation, see page 2.

- Drivers are universal voltage (120–277V).
 Nominal diameters, right. For actual diameters (in.),
- see chart p. 2.
 cUL listed for dry and





Cross Section

- 1 10'

PROJECT:

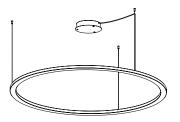
ORDER NUMBER:

TYPE:

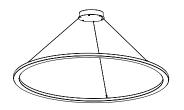
| MODEL# | FINISH | | | LEDS | MOUNT STYLE | DIMMING | OPTION |
|--|---|---|--|---|--|--|----------------|
| UDC2-2 ft. UDC3-3 ft. UDC4-4 ft. UDC5-5 ft. UDC6-6 ft. UDC6-8 ft. | S-Silver W-White K-Black CC-RAL Color* | BW-Barn Wood CB-Carbon Fiber ES-Espresso HK-Honey Oak M-Maple | SD –Silver Driftwood DC –Dark Cherry KL –Khaki Leather (More see p. 3) | W30 W35 W40 RGBW -color + 3500° K white | S-Separate SR-Separate Remote C-Central CR-Central Remote NCR-Nexus CR | D-Standard BDIM-W11 DMX DA-DALI | SS EM TB |
| Example: | | | | | | | |
| UDC6 | СВ | | | W35 | SR | D | EM, TB |

| BDMXCON-W-white faceplate (enter quantity): | XP-Extra power cord (in inches, 25 ft. max.): | |
|---|--|--|
| BDMXCON-B-black faceplate (enter quantity): | Specify canopy finish (silver, white, black): | |
| EB-Earthquake Bracing Kit (enter quantity): | Specify power cord color (gray, white, black): | |
| XL-custom lumen reduction (specify lumens): | *Specify RAL color number: | |

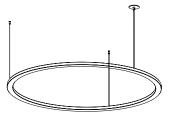
MOUNT STYLES



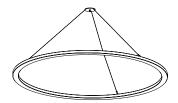
S – Separate



 $\boldsymbol{\mathsf{C}}-\mathsf{Central}$



 $\boldsymbol{\mathsf{SR}}-\boldsymbol{\mathsf{Separate}}\;\boldsymbol{\mathsf{Remote}}$



CR – Central Remote delraylighting.com

CANOPIES

 S, C-standard canopy (10" x 2.25") Mounts to all standard J-boxes.

 SR, CR, NCR-remote canopy (3" × 0.45") Mounts to 3" mudring (by others).



NCR – Nexus Central Remote

direct circular LED pendant with frosted acrylic diffuser

WHITE LEDS

Nichia Corp. NFSL757 tight bin chips on aluminum boards. 90 CRI. Specify color: W30–3000° Kelvin, W35–3500° Kelvin, or W40–4000° Kelvin.

CUSTOM LUMEN OUTPUT REDUCTION

Factory set custom reduced-lumen output driver configuration. Order **XL**. Specify lumens. Static white only.

COLOR LEDS

RGBW with 3500° K white. Includes RGBW interface. Optional DMX controller also available. (See below.)

DIMMING

- D-standard supplied driver. 0–10V, programmable, 1% dimming, 120/277V, 50/60 Hz.
- BDIM-W11–Lutron EcoSystem LED14 Series, 1% dimming, fade-to-off. Remote (SR, CR, NCR) install only.
- DA-DALI 1% dimming, fade-to-off. 120-277V, 50/60 Hz.
- **DMX**-for both white and RGBW LEDs, 0.1% dimming fade-to-off. 120–277V, 50/60Hz.

| DIAMETER | WATTS | | DELIVERED LUMENS | | DRIVERS REQUIRED | | | |
|-------------------|-------|----------------------|------------------|--------------------|------------------|--------------------|--------------|--|
| Nominal (Actual) | White | RGBW | White | RGBW | WHITE | RGBW | WEIGHT (lb.) | |
| 2 ft. (25.10 in.) | 26 | Consult – Factory | 2,166 | Consult Factory | 1 | Consult Factory | 7 | |
| 3 ft. (35.10 in.) | 39 | | 3,250 | | 1 | | 14 | |
| 4 ft. (45.10 in.) | 52 | | 4,333 | | 1 | | 16 | |
| 5 ft. (65.10 in.) | 65 | | 5,416 | | 1 | | 18 | |
| 6 ft. (80.10 in.) | 78 | | 6,500 | | 1 | | 20 | |

DIAMETER / WATTS / LUMENS / DRIVERS REQUIRED / WEIGHT

REMOTE DRIVERS

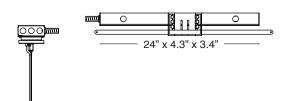
For suspended and hard lid ceilings with access panels. Canopy mounts to mud ring attached to J-box. Must be accessible after installation.

Standard pendant length: 8 ft. Specify **XP** for extra pendant. Maximum canopy to fixture distance: 25 ft. Maximum canopy to driver distance: 100 ft. (with 10 AWG wire).



Remote Driver Canopy 3.8 x 0.45 in.

SR – Separate mount driver installation. **TB**–T-Bar install shown.



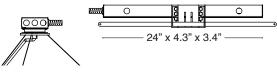
OPTIONAL DMX CONTROLLER

- Standalone, wall-mounted DMX controller for RGBW LED that provides direct access to fixtures. Power supply included.
- Tune color hue with sensitive wheel. Saturation and brightness control. On/off switch.
- See <u>https://www.nicolaudie.com/en/stick-de3.htm</u> for details.

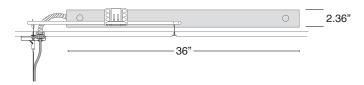
Order separately, either **BDMXCON-W**–white faceplate or **BDMXCON-B**–black faceplate.

NOTE: Multiple drivers must be mounted no less than four inches apart side-by-side, and one inch apart end-to-end, to prevent overheating.

 ${\bf CR}$ – Central mount remote driver installation. ${\bf TB}$ –T-Bar install shown.



EM – Emergency. **TB**–T-bar install shown, below. Battery pack provides 10W for 90 minutes. Remote install only. Red driver light and test switch mounted in handy box installed at ceiling.



AIRCRAFT CABLE

NOTE: Not recommended for outdoor use, where fixture will be exposed to water, or subject to wind oscillation. Avoid use near HVAC vents and in environments with corrosive chemical vapors, such as swimming pools.

ACRYLIC DIFFUSER CLEANING

WARNING: Do not clean with ammonia based cleaners (e.g. Windex®). Use only water or cleaners specifically formulated for cleaning plastics.

🕤 delray.

Uno circles, direct

direct circular LED pendant with frosted acrylic diffuser



PAINT FINISHES







CC-XXXX RAL Color

S-Silver

W-white

TEXTURED FINISHES













BW–Barnwood

CB-Carbon Fiber

ES-Espresso

K-Black

HK-Honey Oak

M-Maple

SD-Silver Driftwood

PREMIUM TEXTURED FINISHES



DC-Dark Cherry



KL-Khaki Leather

METALLIC FINISHES



BR-Bronze



GF-Gold Leaf



CO-Copper



GT-Gold Textured



SA-Stainless Steel

TEXTURED FINISHES – CANOPY AND POWER CORD COLORS

Specify Silver, White, Black or RAL color for canopy. Also specify Gray, White or Black power cord.

ACRYLIC DIFFUSER CLEANING

WARNING: Do not clean with ammonia based cleaners (e.g. Windex®). Use only water or cleaners specifically formulated for cleaning plastics.