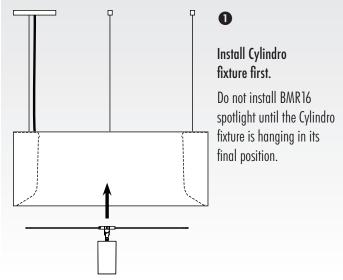
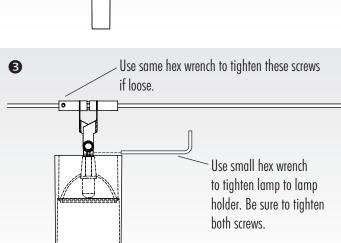
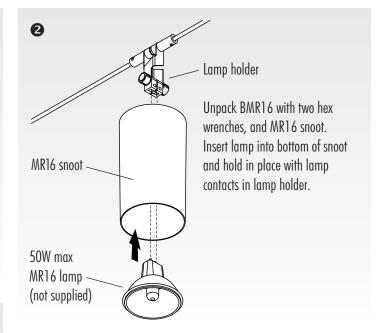
CYLINDRO

BMR16 Optional Spotlight Assembly Instructions

Installation ou de montage

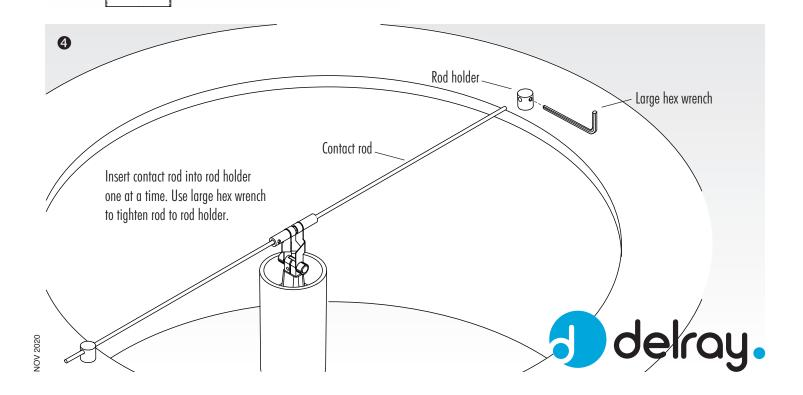






WARNING: RISK of ELECTRIC SHOCK

Do not install in fixture with power on. Never allow suspension cables to touch BMR16 contact rods or rod holder. Do not use MR16 lamp with more than 50 watts. BMR16 should be installed only after the Cylindro fixture is suspended in its final position.



WARNING Risk of fire or electric shock. Only qualified, licensed electricians should install Delray Lighting products.

- 1. Read and review all instructions and diagrams prior to installation.
- Disconnect power prior to installation. Turn off circuit breaker or remove fuse from fuse panel. (Turning off the light switch is insufficient to safeguard against electric shock.)
- 3. Electrical connections must conform to local codes and ordinances, or the National Electrical Code.
- 4. Wire the luminaire following the wiring diagram on the driver, or inside the box. Use UL listed wire connectors suitable for the size, type, and number of conductors. No loose strands or wires should be present. Secure wire connectors with UL listed electrical tape and wire nuts.
- 5. Install lamps (not included). Do not exceed recommended wattage.
- 6. Restore electricity and test fixture.

NOTE: These safeguards and instructions are not intended to cover all possible conditions and circumstances. Proceed with caution; utilizing established professional electrical installation methods, tools, and supplies.

